

The Lesson of Trafalgar:

Superior strategy, innovative tactics, and bold leadership can prevail even over larger numbers and greater resources.

Nationwide Issues Survey

January 2023

info@trf-grp.com thetrafalgargroup.org f The Trafalgar Group

Partnered with:



Nationwide Survey





- Conducted 01/09/23 01/11/23
- 1072 Respondents
- GOP Voters (sample was taken from registered GOP or GOP primary voters; survey takers were also screened for party preference)
- Response Rate: 1.43%
- Margin of Error: 2.9%
- Confidence: 95%
- Response Distribution: 50%
- Methodology: TheTrafalgarGroup.org/Polling-Methodology

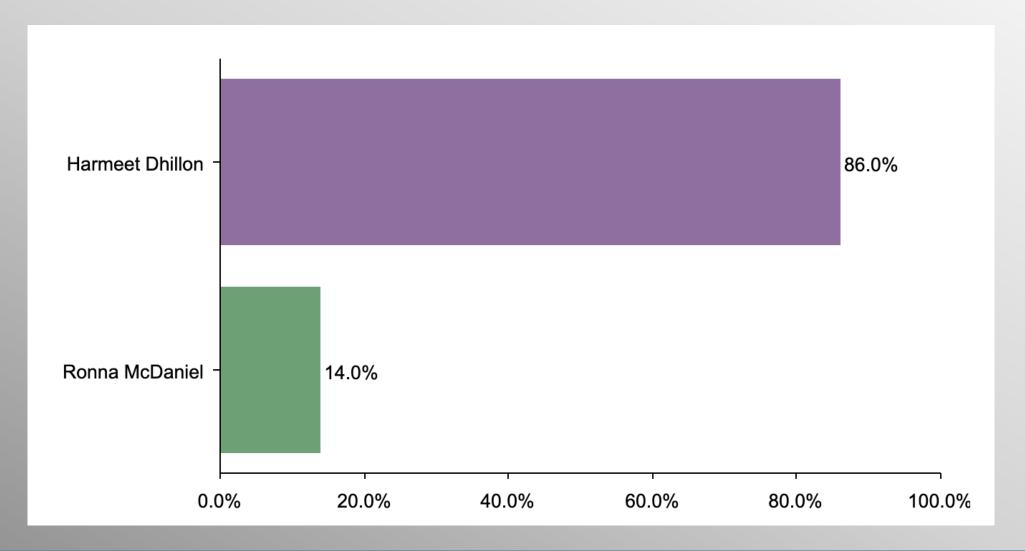


RNC Chair Race



Who do you support in the race to elect the Republican National Committee Chairperson?

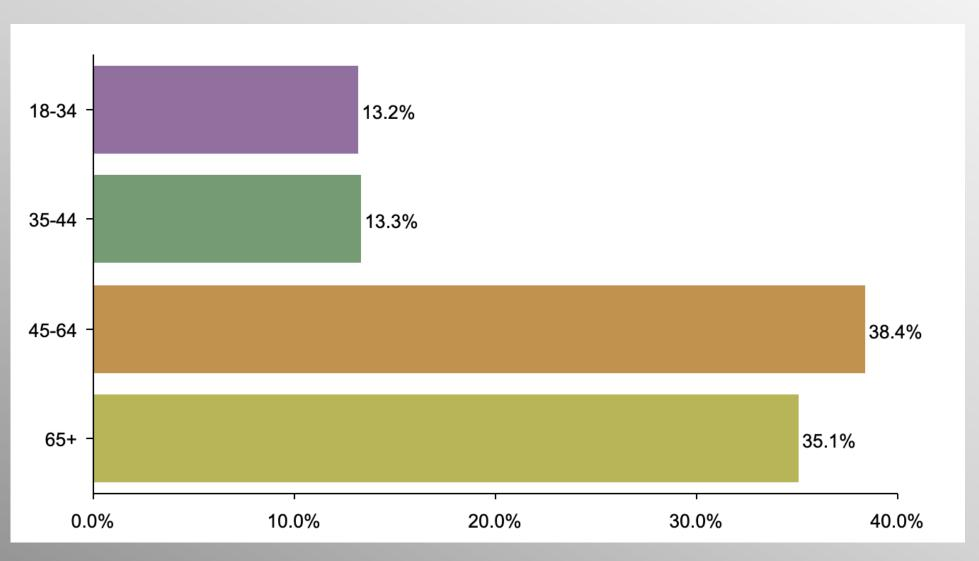




Age Participation (GOP)



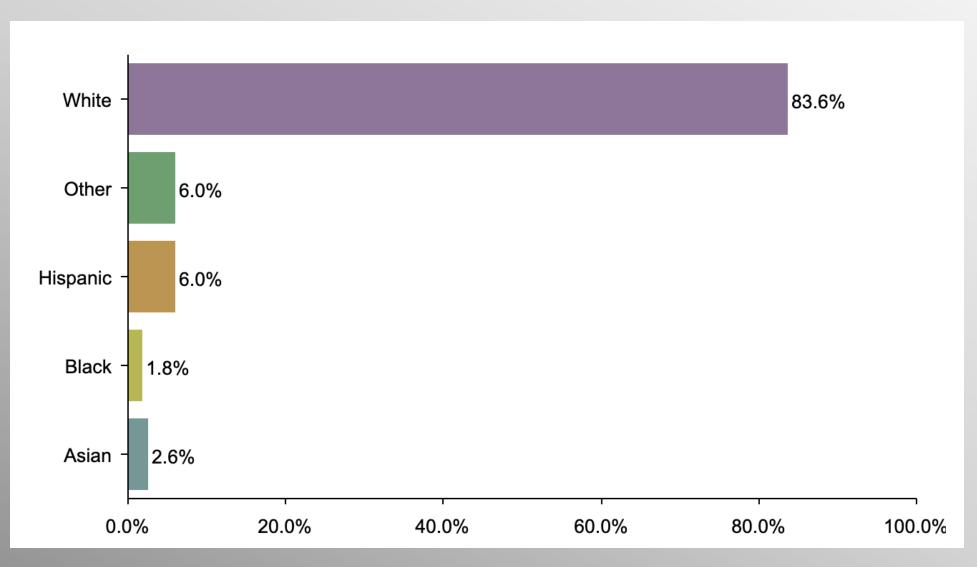




Ethnicity Participation (GOP)



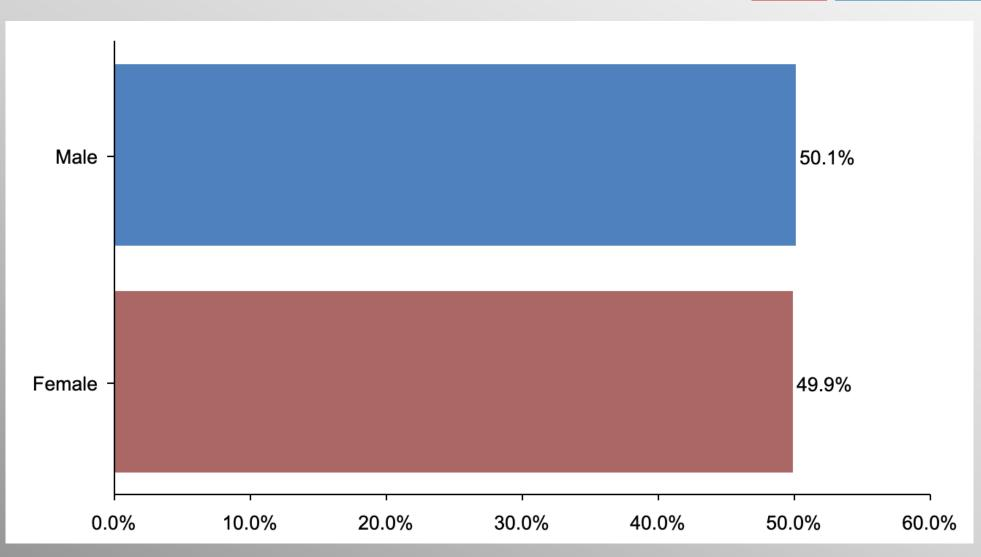




Gender Participation (GOP)







RNC Chair Race Report

Who do you support in the race to elect the Republican National Committee Chairperson?

	Age					Gender			Ethnicity					
	Total	18-34	35-44	45-64	65+	Total	Female	Male	Total	Asian	Black	Hispani C	Other	White
Harmeet Dhillon Column %	86.0%	87.6%	87.1%	84.4%	86.7%	86.0%	89.0%	83.0%	86.0%	93.8%	84.1%	98.8%	94.3%	84.0%
Ronna McDaniel Column %	14.0%	12.4%	12.9%	15.6%	13.3%	14.0%	11.0%	17.0%	14.0%	6.2%	15.9%	1.2%	5.7%	16.0%